Superreel®-Industrial Reel

ASSH540D SERIES





FEATURES

- Dual pedestal, heavy duty. External spring design, easy to change a new Spring to extended service life.
- Reel drive springs manufactured from high-quality, scaleless blue tempered steel.
- Anti-lockout design: Ratchet prevents lockup when hose is fully extended, eliminating the need to manually release the pawl at the reel.
- Superior performance: Swivel and reel ball bearings reduce torque load on power spring for smooth retraction and durability.
- Corrosion resistant: Sealed bearings prevent contamination and minimize maintenance.
- Easy installation and maintenance: Factory lubricated one-piece power spring cassette make installation safer and maintenance easier.

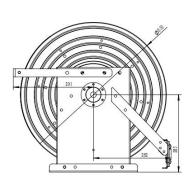


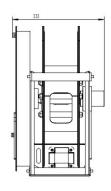
Superreel®-Industrial Reel

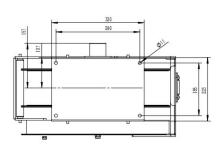
• Adjustable and Versatile: Guide arm adjust to wall, floor, vehicle, overhead positions.

Narrow design allows for maximum use of available space.

DIMENSIONS







P/N		HOSE-ID. or CABLE-square		Working length	Reel inlet	Hose outlet	A	В	С	D	E	F	G	н	ı	J	К		
ASSH540D0103200030	1	3/8"	20Мра	30m	BSPT3/8".F	BSPT3/8".M	530	240	548	333	549	223	320	185	290	4	11		
External spring design									Dimensions are in millimeters										



Email: sales@superreel.com